NB Private Equity Partners Limited

CONTACT INFORMATION

For questions about NBPE, please contact the Investor Relations department of the Investment Manager at the phone number or email address listed below:

INVESTMENT MANAGER

NB Alternatives Advisers LLC 325 N. Saint Paul Street Suite 4900 Dallas, TX 75201 United States of America IR_NBPE@nb.com Tel. +1.214.647.9593 Fax. +1.214.647.9501

REGISTERED OFFICE

NB Private Equity Partners Limited P.O. Box 225
Heritage Hall, Le Marchant Street St. Peter Port, Guernsey GY1 4HY Channel Islands
www.nbprivateequitypartners.com
Tel. +44-(0)1481.716.000
Fax. +44-(0)1481.728.452

ORDINARY SHARE INFORMATION

Trading Symbol: NBPE
Exchanges: Euronext Amsterdam & London
Stock Exchange
Euronext Admission Date: 25 July 2007
LSE Admission Date: 30 June 2009
Base Currency: USD

Bloomberg: NBPE NA, NBPE LN Reuters: NBPE.AS, NBPE.L ISIN: GG00B1ZBD492 COMMON: 030991001

ZDP SHARE INFORMATION

Trading Symbol: NBPZ
Exchanges: London Stock Exchange &
Channel Islands Stock Exchange
Admission Date: 1 December 2009
Base Currency: GBP
Bloomberg: NBPEGBP LN
Reuters: NBPEO.L
ISIN: GG00B4ZXGJ22
SEDOL: B4ZXGJ2
GRY at Issuance: 7.30%

Share Life: 7.5 Years to 31 May 2017 Final Capital Entitlement: 169.73 pence

As of 31 October 2011, the private equity portfolio included exposure to 73 investments and over 2,500 underlying portfolio companies.

* Includes both equity and debt investments.

** As of 31 October 2011, there were
49,505,169 class A ordinary shares and
10,000 class B ordinary shares outstanding,
with 3,150,408 class A ordinary shares held in
treasury. As of 30 September 2011, there were
49,727,291 class A ordinary shares and
10,000 class B ordinary shares outstanding,
with 3,150,408 class A ordinary shares held in
treasury.

*** This analysis is before the \$200 million commitment to the NB Alternatives direct co-investment program

**** As of 31 October 2011 and 30 September 2011, there were 32,999,999 ZDP shares outstanding.

31 October 2011¹

COMPANY OVERVIEW

NB Private Equity Partners Limited ("NBPE" or "the Company") is a closed-end investment company registered under the laws of Guernsey managed by NB Alternatives Advisers LLC (the "Investment Manager"), an indirect wholly owned subsidiary of Neuberger Berman Group LLC. NBPE invests in private equity funds managed by leading sponsors, including fund of funds managed by the Investment Manager, and makes direct private equity investments alongside leading sponsors ("co-investments"). NBPE's investment objective is to produce attractive returns on its capital from its private equity investments while managing investment risk through portfolio diversification across asset class, vintage year, geography, industry, and sponsor.

INVESTMENT MANAGER COMMENTARY

During October, NBPE committed to purchase 18% Senior Unsecured PIK Notes in Firth Rixon, plc with principal amount of \$2.1 million. We expect the transaction to close in the coming months.

NBPE invested \$5.2 million into private equity investments and received \$11.0 million of distributions during October. As a result of this investment activity, the Company's private equity investment level was 99% of NAV at 31 October 2011. Approximately 81% of the contributions were invested in special situation funds, 17% were invested in buyout funds, and 2% were invested in growth equity/venture funds. A majority of the distributions during the month were from fund investments in Bertram Growth Capital I, Carlyle Europe Partners II, and Avista Capital Partners.

As of 31 October 2011, the unaudited NAV per share was \$10.75, which represents an increase of 1.9% compared to the unaudited NAV per share of \$10.55 at 30 September 2011. During October, NBPE's portfolio value increased due to \$5.2 million of unrealized gains on credit-related fund investments, \$3.1 million of unrealized gains on public securities, \$2.0 million net unrealized gains attributable to the receipt of Q3 2011 valuation information, and \$1.3 million of positive foreign exchange adjustments. Share repurchases during the month were accretive to NAV per share by approximately \$0.02.

NET ASSET VALUE DEVELOPMENT

(\$ in millions, except per share data)

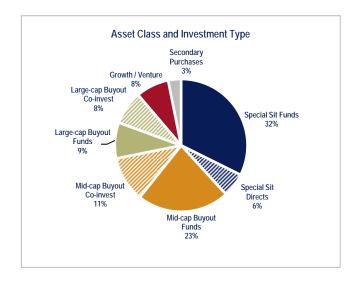
Summary of NAV of Ordinary Shares	31 October 2011 (Unaudited)	30 September 2011 (Unaudited)
Fund Investments and Fund of Funds Investments	\$402.3	\$397.1
Direct / Co-investments *	\$126.7	\$ 126.5
Total Private Equity Investments	\$529.0	\$523.6
Cash and Cash Equivalents	\$71.9	\$69.4
Credit Facility Outstanding	-	-
ZDP Share Liability, incl. Forward Currency Contract	(\$61.5)	(\$61.4)
Net Other Assets (Liabilities), incl. Minority Interest	(\$7.2)	(\$6.7)
Net Asset Value	\$532.2	\$524.9
Net Asset Value per Share **	\$ 10.75	\$ 10.55
Closing Share Price (Euronext Amsterdam)	\$6.98	\$7.06
Premium (Discount)	(35.1%)	(33.1%)
Summary of Private Equity Exposure		
Estimated Fair Value of Private Equity Investments	\$529.0	\$523.6
Unfunded Private Equity Commitments ***	\$ 119.0	\$ 125.9
Total Private Equity Exposure	\$648.0	\$649.5
Private Equity Investment Level	99%	100%
Cash +Undrawn Committed Credit Facility	\$321.9	\$319.4
Commitment Cover Ratio***	271%	254%
(In £)		
Summary of the ZDP Shares		
ZDP Net Asset Value per Share ****	114.48p	113.79p
Closing ZDP Share Price (LSE)	127.00p	124.25p
Premium (Discount)	10.9%	9.2%

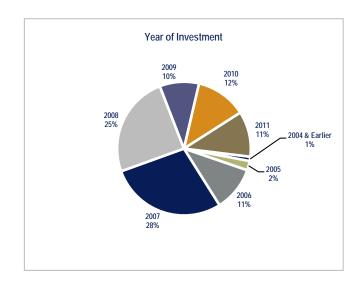
^{***} Proforma for the \$200.0 million commitment to the NB Alternatives direct co-investment program, the Unfunded is \$319.0 and the Commitment Cover Ratio is 100.9%

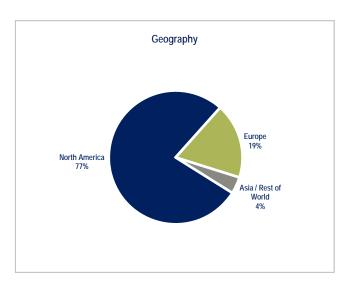
31 October 2011¹

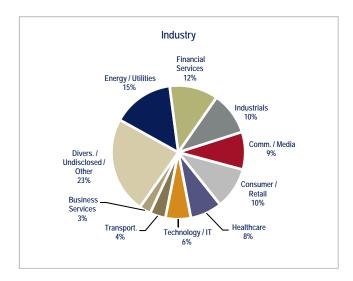
PRIVATE EQUITY PORTFOLIO DIVERSIFICATION

Key information about NBPE's private equity portfolio based upon fair value at 31 October 2011 was as follows.²









Based on total private equity exposure, which includes unfunded commitments, the diversification of NBPE's private equity portfolio at 31 October 2011 was as follows: ²

- Asset class and investment type special situations funds: 32%; special situations direct investments: 5%; mid-cap buyout funds: 22%; mid-cap buyout co-investments: 9%; large-cap buyout funds: 9%; large-cap buyout co-investments: 7%; growth / venture: 11%; secondary purchases: 5%
- Geography North America: 75%; Europe: 20%; Asia / rest of world: 5%
- Industry energy / utilities: 13%; financial services: 12%; consumer / retail: 10%; industrials: 12%; communications / media: 9%; technology / IT: 7%; healthcare: 7%; business services: 3%; transportation: 4%; diversified / undisclosed / other: 23%

The diversification of NBPE's unfunded private equity commitments at 31 October 2011 was as follows: ²

- Asset class and investment type special situations funds: 32%; special situation co-investments: 2%, mid-cap buyout funds: 20%; mid-cap buyout co-investments: 1%; large-cap buyout funds: 8%; growth / venture: 24%; secondary purchases: 13%
- Vintage year of fund or direct / co-investment 2004 & Earlier: 2%; 2005: 1%; 2006: 15%; 2007: 37%; 2008: 5%; 2009: 10%; 2010: 12%; 2011: 18%

31 October 20111

VALUATION METHODOLOGY

The Company carries its private equity investments on its books at fair value using the best information it has reasonably available to determine or estimate fair value. Publicly traded securities are valued based on quoted prices as of the last day of the relevant period less discounts to reflect legal restrictions, if any, that affect marketability. The Company determines such values for publicly traded securities held directly as well as known public positions held in the underlying private equity investments on a look-through basis. The Company estimates fair value for private interests based on a methodology that begins with the most recent information available from the general partner of the underlying fund or the lead investor of a direct co-investment, and considers subsequent transactions, such as drawdowns or distributions, as well as other information judged to be reliable that reports or indicates valuation changes, including realizations and other portfolio company events. The Company proactively revalues its investments before it has received updated information from the fund manager or lead sponsor if it becomes aware of material events that justify a change in valuation. If the Company concludes that it is probable an investment will be sold, the Company will adjust the carrying value to the amount the Company expects to realize from the sale, exclusive of transaction costs.

NBPE expects to issue its interim management report for the quarter ended 30 September 2011 in November. The interim management report will include unaudited financial information prepared in accordance with accounting principles generally accepted in the United States. NBPE is required to consider, and will consider, all known material information in preparing such interim report, including information that may become known subsequent to the issuance of this monthly report. Accordingly, amounts included in the interim management report may differ from this monthly report.

TRADING VOLUME AND SHARE REPURCHASE ACTIVITY

During the month of October, NBPE's aggregate trading volume on Euronext Amsterdam, the London Stock Exchange, and over-the-counter trading platforms was 503,452 shares, which represents an average daily trading volume of approximately 23,974 shares. The trading volume in October included approximately 2,103 shares traded over-the-counter and not reported on Euronext Amsterdam or the London Stock Exchange.

On 22 October 2010, we launched a new Share Buy-Back Programme in order to begin implementing the Capital Return Policy. The Share Buy-Back Programme commenced immediately and, subject to extension, will end on 30 November 2011. Under the terms of the new programme, The Royal Bank of Scotland N.V.(London Branch) and The Royal Bank of Scotland plc (together, "RBS") have been appointed to effect on-market repurchases of Shares on behalf of NBPE on Euronext Amsterdam and/or the Specialist Fund Market of the London Stock Exchange. Shares bought back under the Share Buy-Back Programme will be cancelled.

During October, a total of 222,122 shares were repurchased under the Programme at an aggregate net purchase price of \$1,526,296 or a weighted average price per share of approximately \$6.86. There were eight days in which transactions were conducted, and all of the shares bought back in October were cancelled. The share repurchases during the month were accretive to NBPE's NAV by approximately \$0.02 per share. As of 31 October 2011, there were 49,505,169 class A ordinary shares and 10,000 class B ordinary shares outstanding, with 3,150,408 class A ordinary shares held in treasury.

- 1. Figures provided are unaudited and subject to change. Certain numbers may not total due to rounding.
- 2. The diversification analysis by asset class and investment type is based on the fair value of underlying fund investments and direct / co-investments (including unfunded commitments on a total private equity exposure basis). The diversification analysis by year of investment, geography and industry is based on the diversification of underlying portfolio company investments at fair value as estimated by the Investment Manager. The year of investment is calculated at the portfolio company level and is defined as the date of capital deployment into a particular underlying investment. For primary investments and direct / co-investments, the vintage year is defined as the date of the first portfolio investment or the date of the direct / co-investment. For secondary investments, the vintage year is defined as the date of the secondary acquisition. The diversification by year of investment also includes an allocation of net cash flows and valuation adjustments made since financial statements were last received from the investment sponsor. Determinations regarding asset class, investment type, geography and industry, as well as the allocation of unfunded commitments on a total private equity exposure basis, also represent the Investment Manager's estimates. Accordingly, the actual diversification of the Company's investment portfolio and the diversification of the Company's investment portfolio on an ongoing basis may vary from the foregoing information.

This document is not intended to be an investment advertisement or sales instrument; it constitutes neither an offer nor an attempt to solicit offers for the securities described herein. This report was prepared using financial information contained in NBPE's books and records as of the reporting date. This information is believed to be accurate but has not been audited by a third party. This report describes past performance, which may not be indicative of future results. NBPE does not accept any liability for actions taken on the basis of the information provided.

NBPE is registered with the Dutch Authority for the Financial Markets as a collective investment scheme which may offer participations in The Netherlands pursuant to article 2:66 of the Financial Markets Supervision Act (Wet op het financiael toezicht). All investments are subject to risk. Past performance is no guarantee of future returns. Prospective investors are advised to seek expert legal, financial, tax and other professional advice before making any investment decision. The value of investments may fluctuate. Results achieved in the past are no guarantee of future results.